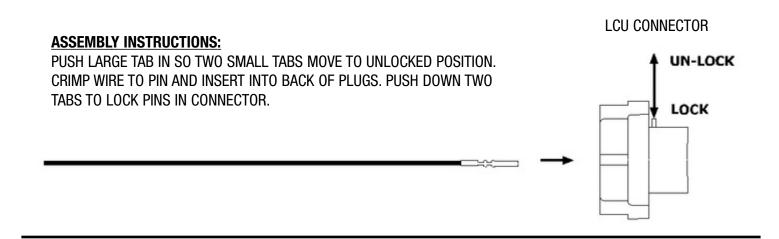




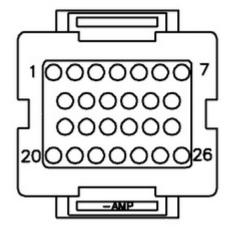
## **INSTALLATION AND ASSEMBLY INSTRUCTIONS**

Please study these instructions carefully before assembling your QwikData2 LCU connectors. If you have any questions, contact our **Technical Hotline at: 1-800-416-8628**, 7 am to 5 pm, Monday-Friday, Pacific Standard Time or e-mail us at **QD2@edelbrock.com**.

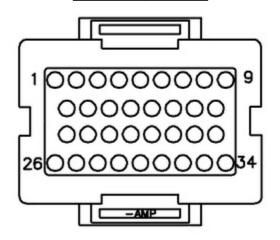
## SUGGESTED CRIMP TOOL PART # PA1440 MANUFACTURED BY PALADIN TOOLS



LCU CONNECTOR 26 PIN VIEW FROM WIRE SIDE



LCU CONNECTOR 34 PIN VIEW FROM WIRE SIDE



\* FOR HARNESS PIN DESIGNATIONS DOWNLOAD QWIKDATA2 HARNESS INSTALLATION GUIDE FROM EDELBROCK QWIKDATA2 WEBSITE.

Edelbrock Corporation • 2700 California St. • Torrance, CA 90503 Tech-Line: 1-800-416-8628 • E-Mail: QD2@Edelbrock.com